

# **CSERIES** High-Performance Suction Cups



www.coval.com

UK6

The C Series highperformance suction cup range has been designed to meet automotive industry requirements.

The improves characteristics of the **C series** range optimizes production tools in all branches of activity.

# The COVAL C series High-Performance Suction Cups





# Main advantages

- Extreme resistance to slipping and acceleration.
- A full range of shapes and sizes to meet every requirement.
- Non-slip cleats ensure optimum positioning of oily metal sheets.
- Ideal for automated applications.
- Rigid central stopper with integrated cleats allows gripping of thin sheet metal without any deformation.
- Lightweight polyamide fittings allow for better integration on end-of-arm tooling.
- Airtight sealing lips.
- O-ring seals included on all male threaded vacuum cups.
- Visual wear indicator.
- Double tightening: 2 wrenches of 22 mm and 1 hex key of 6 mm or 8 mm.

# Application fields

The COVAL C series vacuum cups have been specially designed for high speed robot applications due to their high resistance to slipping and acceleration, as well as their reduced weight.



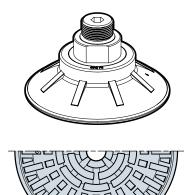
The C series vacuum cups are dedicated to handling sheet metal, glass and plastics in operations such as Stamping, BIW, Glass and Assembly.

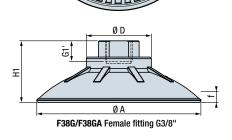






## **CFC Flat Suction Cup**

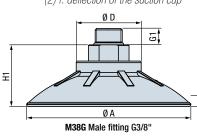


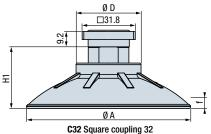


≙	A at rest (mm)	Ø A gripping (mm)	(cm <sup>3</sup> )	& <u>ふ</u> (N) <sup>(1)</sup>	【分 (N) ⑴	Rmin (mm)	Rmin (mm)	Ø bore (mm)	<b>tightening</b> (mm)
CFC 35	37	38.5	2.46	50	50	58	50	6.3	wrench 22 + hex 6
CFC 50	51	54	8.37	100	100	66	52	6.3	wrench 22 + hex 6
CFC 75	76	80	25.03	200	170	100	58	6.3	wrench 22 + hex 6
CFC 100	101	105.7	57.61	350	270	120	90	6.3	wrench 22 + hex 6
CFC 125	127	132	119.7	550	480	160	115	6.3	wrench 22 + hex 8

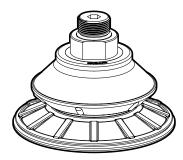
乙	H1	<b>f</b> <sup>(2)</sup>	G1	G1'	ØD				
ट	(mm)	(mm)	(mm)	(mm)	(mm)	F38G	F38GA	M38G	C32
CFC 35	25	3	10	12.6	37	14	25.7	18	36.2
CFC 50	30	5.5	10	12.6	38	25	34.9	29	47.2
CFC 75	33	8	10	12.6	41	40	48.9	45	62.2
CFC 100	38	10	10	12.6	41	67	75.3	72	89.2
CFC 125	44	14	10	12.6	55	119	146	124	141.2

(1) Force measured at 65% vacuum on dry, smooth and flat sheet metal without safety factor. (2) f: deflection of the suction cup

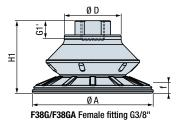




## **CBC Suction Cup with 1.5 Bellows**







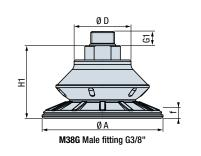


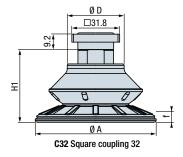
≙	A at rest (mm)	ØA gripping (mm)	(cm <sup>3</sup> )	令 <u>不</u> (N) <sup>(1)</sup>	<b>弌</b> 谷 (N) ⑴	Rmin (mm)	Rmin (mm)	Ø bore (mm)	tightening (mm)
CBC 22	21.5	22	1.6	17	17	25	30	6.3	wrench 22 + hex 6
CBC 30 <sup>(3)</sup>	32	34	5	40	40	30	32	6.3	wrench 22 + hex 6
CBC 45	47	48.7	11.47	70	90	36	45	6.3	wrench 22 + hex 6
CBC 60	62	64.5	25.31	140	130	44	62	6.3	wrench 22 + hex 6
CBC 85	85	88	66.54	230	240	65	115	6.3	wrench 22 + hex 6
CBC 115	115	119	141.47	420	390	84	140	6.3	wrench 22 + hex 8

乙	H1	<b>f</b> <sup>(2)</sup>	G1	G1'	ØD	<u> </u>					
23	(mm)	(mm)	(mm)	(mm)	(mm)	F38G	F38GA	M38G	C32		
CBC 22	32	6	10	12.6	37	10	23	14	32.2		
CBC 30 <sup>(3)</sup>	31	8	10	12.6	37	14	26.3	19	36.2		
CBC 45	36	11	10	12.6	37	22	31.5	26	44.2		
CBC 60	41	14	10	12.6	39	32	42	37	54.2		
CBC 85	51	22	10	12.6	41	64	71.2	69	86.2		
CBC 115	53	24	10	12.6	55	103	131.1	107	125.2		

(1) Force measured at 65% vacuum on dry, smooth and flat sheet metal without safety factor. (2) f: deflection of the suction cup

(3) Specific model available with M3/8 Fitting and air-flow ø 9,5mm: CBC30 M38G SP624

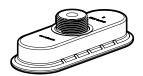


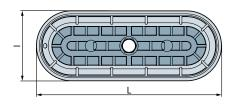


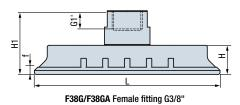
On our website www.coval.com, you will find 3D drawings of all our products in many formats adapted to standard CAD software.



# **COFC Flat Oblong Suction Cup**

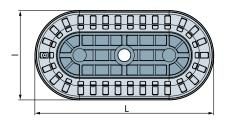


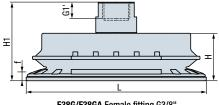












F38G/F38GA Female fitting G3/8"

DIMENSIONS

85

Refer to

the code

in the tables

FITTING

**M38G** 

M38G

F38G

**F38GA** 

C32

# 5

M38G Male fitting G3/8"

G3/8" Male

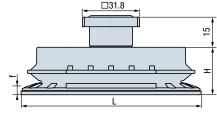
32 Square

Fitting (Polyamide)

G3/8" Female Fitting (Polyamide)

G3/8" Female Fitting (Aluminum)

Fitting (Aluminum)



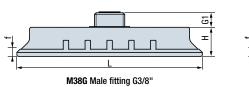
C32 Square coupling 32

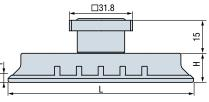
#### **EXAMPLE OF A STANDARD VACUUM CUP :** (C series vacuum cup 1.5 bellows, **CBC 85 M38G** ø 85mm, G3/8" Male Polyamide Fitting)



≙	Dim. rest (I x L mm)	Dir gripp (I x L	oing				<b>弌</b> む (ℕ) ⑴		Rmin (mm)	Ø bore (mm)	tighten- ing (mm)	
COFC 2565	25x65	26.8	26.8x67		3 7	0	70	25	25	6	hex 6	
COFC 3080	30x80	31.5	x82	6.08	3 11	0	90	40	32	6	hex 6	
COFC 4080	40x80	42x	82	11.0	3 14	10	120	60	40	6	hex 6	
COFC 50100	50x100	52.5x	102.5	22.2	5 23	30	240	70	50	6	hex 6	
乙	H1	H	G1		G1'		f <sup>(2)</sup>	<u> </u>				
ച	(mm)	(mm)	(mn	1)	(mm)	(r	nm)	F38G	F38GA	M38G	C32	
COFC 2565	31.5	12.5	8		10		3	24	35	17	35	
COFC 3080	32	13	8		10		3	29	45	22	40	
COFC 4080	34	15	8		10		4.5	30	45.5	23	41	
COFC 50100	35	16	8		10		6	43	72.7	36	54	

(1) Force measured at 65% vacuum on dry, smooth and flat sheet metal without safety factor. (2) f: deflection of the suction cup







≙	Dim. rest (I x L mm)	Dir gripp (I x L	oing	(cm <sup>3</sup> )	令 <u>不</u> (N) <sup>(1)</sup>	<b>⊲</b> ∂ (ℕ) ⑴		Rmin (mm)	Ø bore (mm)	tighten- ing (mm)
COBC 3065	31x65	32.3	x67	9.98	60	60	25	30	6	hex 6
COBC 4080	40x80	41.5	x82	19.44	110	120	38	37	6	hex 6
COBC 55110	55x110	57x1	12.5	49.25	170	190	58	57	6	hex 6
COBC 70140	70x140	72x1	143	93.57	300	300	72	68	6	hex 6
≙	H1 (mm)	H (mm)	G1 (mn	<b>G</b> 1) (m	-	f <sup>(2)</sup> (mm)	F38G	مے F38GA	_ (g) M38G	C32
COBC 3065	39	20	8	1	0	7	31	45.5	25	43
COBC 4080	41	22	8	1	0	9	37	53.1	31	49
COBC 55110	48	29	8	1	0	13	68	95.1	62	80
COBC 70140	49	30	8	1	0	16	103	121.4	97	115

(1) Force measured at 65% vacuum on dry, smooth and flat sheet metal without safety factor. (2) f: deflection of the suction cup

www.coval.com

To order

TYPF

CBC

CFC

**CBC** 

COFC

COBC

# Materials

The COVAL C series vacuum cups are made of a nitrile elastomer and the fittings (M38G/ F38G) are polyamide reinforced with fiberglass.

These materials guarantee the vacuum cups' long life, strong oil resistance and heat tolerance of up to 212°F (100°C).

This approach helps to avoid any risk of damaging costly equipment and facilitates recycling of vacuum cups.

- Suction cups: NBR nitrile 55 shores (high resistance to oils), grey color.
- Fittina:
  - Polyamide (PA 6.6 30%FG) ensuring reduced weight (M38G/F38G Fitting).
- Aluminum (F38GA/C32 Fitting).
- O-ring: NBR Nitrile Blue.
- Other fittings available on request.

# Range

The COVAL C Series high performance vacuum cups are available in a full range of shapes, dimensions and connections in order to meet all your needs in the most appropriate way.

### MODELS



**COFC** flat oblong suction cup





COBC oblong suction cup with 1.5 bellows





# Solutions

COVAL, as a vacuum manager, guarantees optimum performance by offering a complete range of innovative components, integrating reliable and intelligent functions. These solutions ensure the vacuum network is airtight and adaptable to your industrial needs.

You will find our full product range in the COVAL general catalog, on our website, or by contacting your COVAL distributor.

#### VACUUM GENERATORS



Energy-efficient vacuum pumps : LEMAX+ & GVMAX series:

- Ultra-compact and lightweight.
- Integrated operation and control functions.
- Over 90% energy savings, thanks to vacuum and pressure regulation.
- Silent operation.
- Non-cloggable through-type silencer.





Our extensions are available in different diameters, lengths and models, including the 3/8 G female version for mounting the C series high performance vacuum cups.

VACUUM SCREWED FITTINGS, **RDV/RCOV SERIES** 



Special vacuum fittings range, complete with a blue o-ring.

- 100% airtight,
- Easily disconnect and reconnect the vacuum network without modifying existing tubing,
- · Swivel fittings for better vacuum distribution.

#### VACUUM FEEDERS, NV SERIES



Available in 2 versions:

- Screwed fittings 4 or 8 outputs, NVS series
- Aluminium body 4 outputs, NVA series.



## www.coval.com





#### **A TECHNOLOGICAL PARTNER ON A GLOBAL SCALE**

Located in the southeast region of France, COVAL designs, manufactures and globally distributes high performance, advanced vacuum automation components and systems for industrial applications in all sectors.

COVAL is an ISO 9001: V2015 certified company which offers innovative solutions integrating reliable and optimized components with intelligent functions. Our goal is to provide the most personalized and economic solution to a given application while ensuring significant improvement in productivity and safety for vacuum users around the world.

COVAL has an ambition for technical excellence and innovation. As a specialist in vacuum automation, COVAL is reputed for offering reliable, personalized, cost effective and productive solutions. Examples of COVAL's success can be found in several industrial sectors (Packaging, Automotive Industry, Plastics, Graphics, Aeronautics...) where vacuum handling is important for high efficiency and productivity.

COVAL markets its products and services all over Europe, in the United States and South America through its subsidiaries and authorized distribution network. COVAL strives to provide customer-driven solutions and offers the best possible service to satisfy all its clients.

For all enquiries from Australia, Africa and Asia kindly contact COVAL head office in France.

Distributed by:		
Biotilibatoa bji		



management system

ZA des Petits Champs 26120 Montélier France Tel : +33 (0)4 75 59 91 91 Fax : +33 (0)4 75 59 91 05

COVAL S.A.S. Head Office

www.coval.com